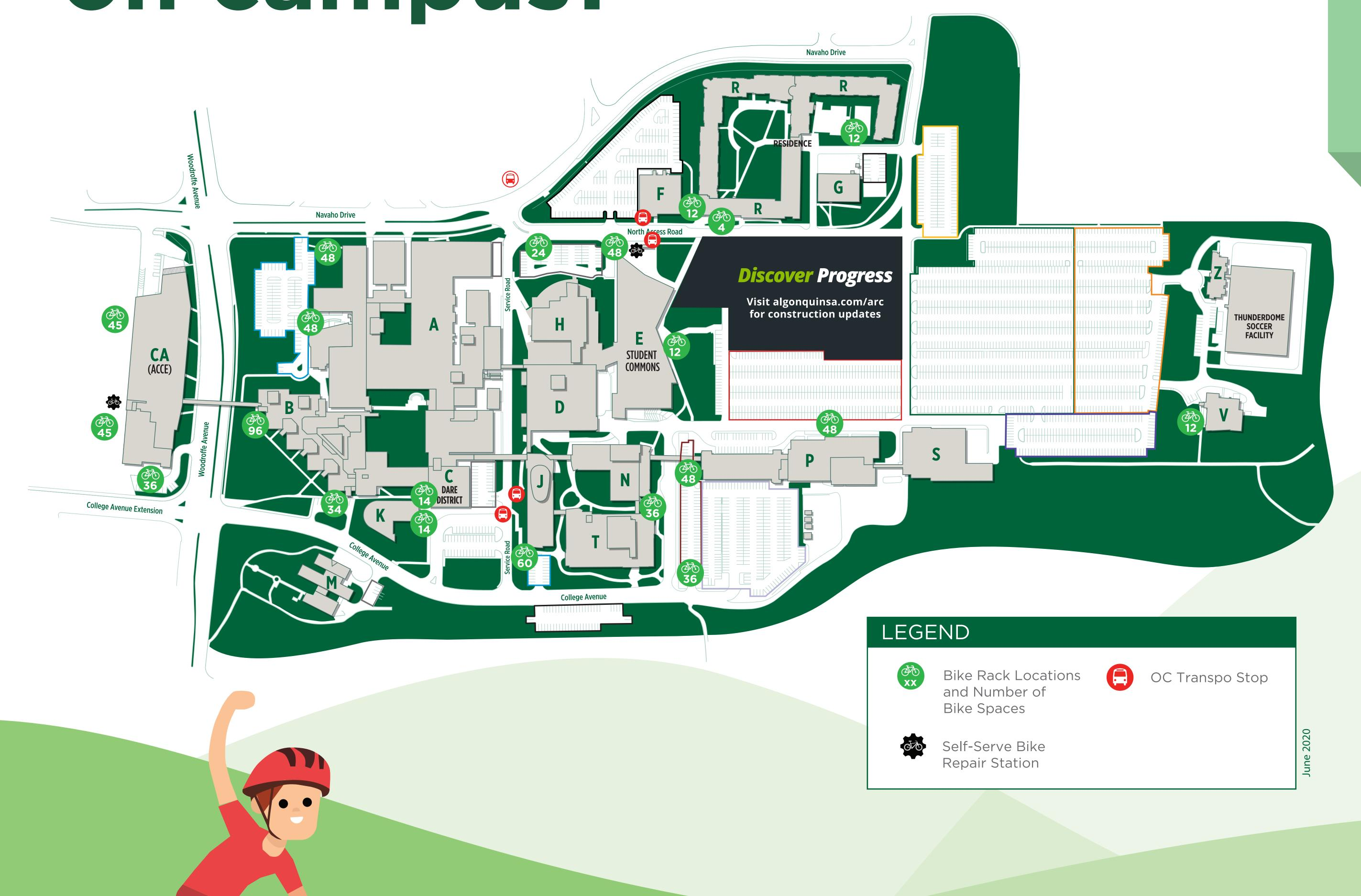

Where can I park my bike on campus?



Be Heard,
Be Seen &
Be Ready!



BE SEEN

Equip your bike with a headlight and taillight for night riding



BE READY

Always wear running or cycling shoes while riding



BE HEARD

Equip your bike with a bell or horn to signal pedestrians and drivers, and to pass other bokes safely




BE SEEN

Use reflectors and reflective tape on your helmet, clothes, and bicycle



BE READY

Equip your bike with a cage and water bottle that can be easily and safely accessed



BE SEEN

Wear lightly-toned or brightly-coloured clothing



BE READY

Avoid loose fitting pants that can get tangled in your bike chain

For more information on biking, including bike routes in Ottawa, visit algonquincollege.com/bikes #GreenACResidence

